## **ZF 25 M**

## **TECHNICAL DATA SHEET**

# **ZF 25 M SERIES**PRODUCT DETAILS



### Description

- Reverse reduction marine transmission with mechanically actuated multi-disc clutches
- Suitable for high performance applications in luxury sailboats, motoryachts, fishing boats, etc.
- Robust design also withstands continuous duty in workboat applications
- Fully works tested, reliable and simple to install
- Design, manufacture and quality control standards comply with ISO 9001

## **Features**

- Lightweight and robust aluminum alloy casing (sea water resistant)
- Case hardened and precisely ground gear teeth for long life and smooth running
- Output shaft thrust bearing designed to take maximum propeller thrust
- Compact, space saving design



## **ZF 25 M**

## **RATINGS**

Ra	Power	Power Factor Input Power Capacit						city				
'A' Pos	'B' Pos	kW/RPM	hp/RPM	kW	hp	kW	hp	kW	hp	kW	hp	
Pleasure Duty - Diesel <sup>12</sup>					3000 RPM		3600 RPM		3800 RPM		5000 RPM (max)	
1.880	2.095	0.0262	0.0351	79	105	80	107	80	107	80	107	
2.273	2.095	0.0215	0.0288	65	86	77	104	80	107	80	107	
2.737	2.722	0.0177	0.0237	53	71	64	85	67	90	80	107	
Light Duty - Diesel	12			2800	RPM	3000 RPM		3600 RPM		5000 RPM (max)		
1.880	2.095	0.0236	0.0316	66	88	71	95	72	96	72	96	
2.273	2.095	0.0194	0.0260	54	73	58	78	70	94	72	96	
2.737	2.722	0.0159	0.0213	45	60	48	64	57	77	72	96	
Medium Duty - Die	sel <sup>12</sup>	•		2100 RPM		2500 RPM		2800 RPM		5000 RPM (max)		
1.880	2.095	0.0210	0.0282	44	59	53	71	59	79	64	85	
2.273	2.095	0.0172	0.0231	36	49	43	58	48	65	64	85	
2.737	2.722	0.0142	0.0190	30	40	36	48	40	53	64	85	
Continuous Duty - Diesel <sup>12</sup>				1800 RPM		2300 RPM		2600 RPM		5000 RPM (max)		
1.880	2.095	0.0189	0.0253	34	46	43	58	49	66	57	76	
2.273	2.095	0.0153	0.0205	28	37	35	47	40	53	57	76	
2.737	2.722	0.0127	0.0170	23	31	29	39	33	44	57	76	

<sup>\*</sup> Special Order Ratio

'A' Pos: Continuous running position

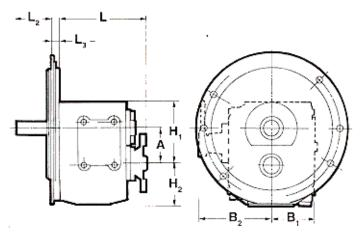
'B' Pos: Reverse position

Footnotes:

 $<sup>^{12}</sup>$  Reduced power capacity by the following shock factors: 1 cylinder engine  $\div$  1.25, 2 cylinder engine  $\div$  1.20, 3 cylinder engine  $\div$  1.15

## **ZF 25 M**

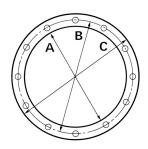
## **DIMENSIONS**



А	B1 B2		Н	H1 H2		LO	L2				
Millimeter (mm)											
85.0	96.0	96.0 149.0 139.0 93.0 218.0 65.0									
Inch (in)											
3.35	3.35 3.78 5.87 5.47 3.66 8.58 2.56										
Weight	(kg)	Weight (lb)	Amount of Oil (I)			Amour	Amount of Oil (qt)				
19		41			0.75		0.8				

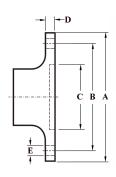
## **BELL HOUSING DIMENSIONS**

Name	А		В		С		L3		Bolt Holes		
									No.	Diameter	
	mm	in	mm	in	mm	in	mm	in	INO.	mm	in
SAE 4	361.95	14.25	381.0	15.0	403.23	15.88	33.0	1.3	12	10.32	0.41
SAE 5	314.33	12.38	333.38	13.13	355.6	14.0			8	10.32	0.41
B/W							17.5	0.69			
Yanmar JH											



## **OUTPUT FLANGE DIMENSIONS**

А		В		С		Г	<u> </u>	Bolt Holes			
								No.	Diameter (E)		
mm	in	mm	in	mm	in	mm	in	INO.	mm	in	
102.0	4.02	82.5	3.25	63.5	2.5	10.0	0.39	4	10.5	0.41	



## **GENERAL INFORMATION**

### **Duty Definitions**

#### **Pleasure Duty**

Highly intermittent operation with very large variations in engine speed and power.

Average engine operating hours limit: 500 hours/year

300 hours/year for mechanical gearboxes

Typical hull forms: Planing

Applications: Private, non-commercial, non-charter leisure activities, no racing

**Light Duty** 

Intermittent operation with large variations in engine speed and power.

Average engine operating hours limit: 2500 hours/year (for hydraulic transmissions smaller than ZF 2000 series, 2000 hours/year)

Typical hull forms: Planing and semi-displacement

Typical applications: Private and charter, sport/leisure activities, naval and police activities

**Medium Duty** 

Intermittent operation with some variations in engine speed and power.

4000 hours/year

Average engine operating hours limit: (for hydraulic transmissions smaller than ZF 2000 series and workboat ZF W2700 series, 3500

hours/year)

Typical hull forms: Semi-displacement and displacement

Typical applications: Charter and commercial craft (example: crew boats), and naval and police activities

**Continuous Duty** 

Continuous operation with little or no variations in engine speed and power.

Average engine operating hours limit: Unlimited Typical hull forms: Unsplacement

Typical applications: Heavy duty commercial vessels

### **Technical Notes**

#### **Duty Ratings**

Ratings apply to marine diesel engines at the indicated speeds. At other engine speeds, the respective power capacity (kW) of the transmission can be obtained by multiplying the Power/Speed ratio by the speed. Approximate conversion factors:

- 1 kW = 1.36 metric hp
- 1 kW = 1.34 U.S. hp (SAE)
- 1 U.S. hp = 1.014 metric hp
- 1 Nm = 0.74 lb.ft.
- 1 Kg = 0.454 lb

Ratings apply to right hand turning engines, i.e. engines having counterclockwise rotating flywheels when viewing the flywheel end of the engine. These ratings allow full power through forward and reverse gear trains, unless otherwise stated. Contact your nearest ZF Sales and Service office for ratings applicable to gas turbines, as well as left hand turning engines, and marine transmissions for large horsepower capacity engines. Ratings apply to marine transmissions currently in production or in development and are subject to change without prior notice.

NOTE: The maximum rated input power must not be exceeded (see respective ratings in the technical data sheets).

#### Safe Operating Notice

The safe operation of ZF products depends upon adherence to technical data presented in our brochures. Safe operation also depends upon proper installation, operation and routine maintenance and inspection under prevailing conditions and recommendations set forth by ZF. Damage to transmission caused by repeated or continous emergency manoeuvres or abnormal operation is not covered under warranty. It is the responsibility of users and not ZF to provide and install guards and safety devices, which may be required by recognized safety standards of the respective country (e.g. for U.S.A. - the Occupational Safety Act of 1970 and its subsequent provisions).

## **Monitoring Notice**

The safe operation of ZF products depends upon adherence to ZF monitoring recommendations presented in our operating manuals, etc. It is the responsibility of users and not ZF to provide and install monitoring devices and safety interlock systems as may be deemed prudent by ZF. Consult ZF for details and recommendations.

#### **Survey Society Classification**

In most cases, the maximum medium and continous duty ratings permitted by ZF are accepted in full by major classification societies. If classification is required, contact ZF regarding proper procedures (also for yacht service and ice classifications service).

#### **Dimensions and Weights**

Dimensions and weights refer to transmissions with bell housing (where appropriate) but excluding options such as: trolling valves, power take-offs, propeller shaft companion flanges, torsional couplings etc.

## **Torsional Vibration and Torsional Couplings**

The responsibility for ensuring torsional vibration compatibility rests with the overall propulsion system integration responsible party. Compatibility check of torsional vibration must include excitations induced by engine governor. ZF cannot accept any liability for gearbox noise or for damage to the gearbox, the flexible coupling or to other parts of the drive unit caused by torsional vibrations. Contact ZF for further information and assistance.

For single engine powered boats, where loss of propulsion can result in loss of control, ZF recommends the use of a torsional limit stop. It is the buyer's responsibility to specify this option. ZF cannot accept any liability for personal injury, loss of life or damage or loss of property due to the failure of the buyer to specify a torsional limit stop.

ZF selects torsional couplings on the basis of nominal input torque at commonly rated engine speeds. Consult ZF for details concerning speed limits of standard offered torsional couplings, which can be below transmission limits. Special torsional couplings may be required for Survey Society requirements.